

MONTHLY PRESSING REPORT May-2021

Dear All Cotton Friends,

Gujcot has collected pressing figures from all ginners and compiled data to serve whole trade. In this mission we get valuable support from many of our trade personalities. We Gujcot team is very thankful to all helping hands, who worked directly or indirectly, with their valuable support, we are able to put real time pressing figures. We thank all Gujarat Ginners for their cooperating with Gujcot team to share their pressing figures. We hope the whole Textile value Chain will be benefitted by these data and will help us in future to achieve our goal to serve our cotton trade.

Report Sponsors:

Click on Sponsor's Logo to visit Sponsor's Website

LDC Louis Dreyfus Company India Pvt. Ltd.







Axita Cotton Limited



MONTHLY PRESSING REPORT May-2021

Summary

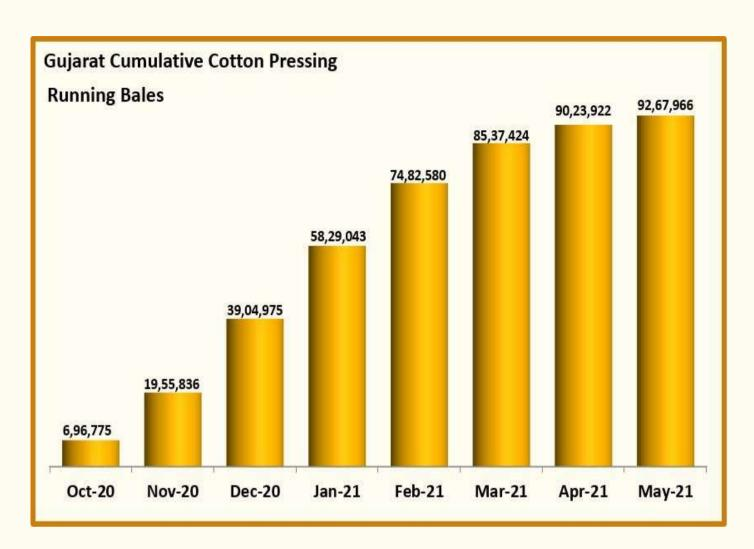
- During the month of May Gujarat has pressed 2,44,044 Bales (S-6 2,33,024 Bales, V-797 11,020 Bales), which is equivalent to total 2,32,560 Bales of 170 Kgs. (Shankar 2,22,058 Bales, V-797 10,501 Bales).
- Cumulative Pressing in running bales till 31st May is 91,01,396 Running Bales of Shankar 6 and 1,66,570 Running bales of V-797, Total Pressing 92,67,966 Bales. So, the statistical bales of 170 Kg. is 86,73,095 Bales of Shankar 6 and 1,58,731 Bales of V-797.
- Average pressing per day was 7,872 Running Bales and 7,502 Bales 170 Kg. for 31 days.
- During the month of May Total active ginning factories were 147 (Saurashtra 118, North Gujarat 25, Main Line 3 and Kutch 1).

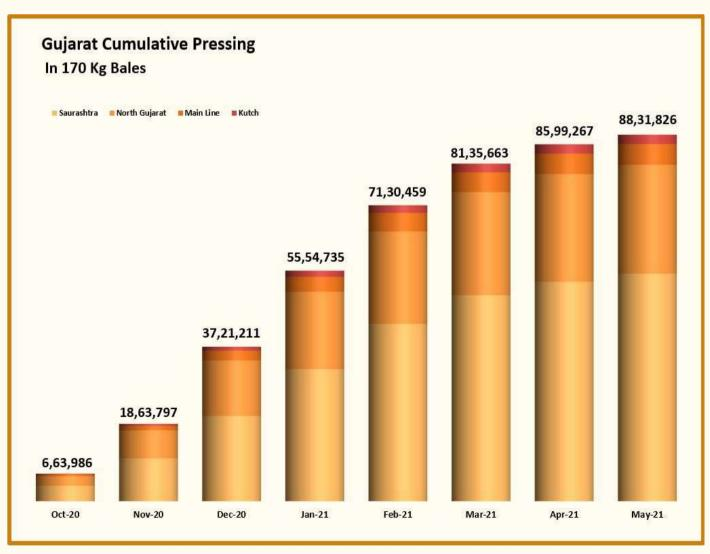


Gujcot Trade Association									
	Gu	ijarat Pressin	ng Summary	31-May-2021					
2020-21	CUMULATIVE PRESSING (IN 170 Kgs)								
	May-20 Apr-21 May-21 M/M Change (In Bales) Y/Y Change (In 8) (In 8)								
Shankar 6									
Saurashtra	45,51,642	52,82,420	54,76,461	1,94,042	9,24,820	20.32%			
North Gujarat	23,02,461	24,53,469	24,73,957	20,488	1,71,496	7.45%			
Main Line	6,20,814	4,91,244	4,97,915	6,671	-1,22,899	-19.80%			
Kutch	2,50,871	2,23,904	2,24,762	858	-26,110	-10.41%			
Total	77,25,788	84,51,037	86,73,095	2,22,058	9,47,307	12.26%			
V-797	1,44,466	1,48,230	1,58,731	10,501	14,266	9.87%			
Total	78,70,254	85,99,267	88,31,826	2,32,560	9,61,573	12.22%			

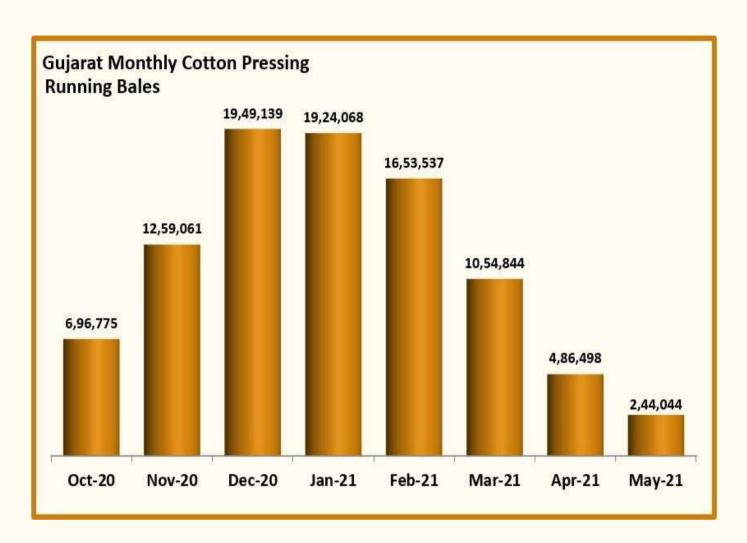
Pressing in Running Bales									
	As On 31-	May-2021 (Cu	mulative)	During May 2021 (Monthly)					
Zone	Shankar-6	V 797	Total	Shankar-6	V 797	Total			
Saurashtra	57,46,904	5,750	57,52,654	2,03,624	500	2,04,124			
North Gujarat	25,96,128	1,58,720	27,54,848	21,500	10,520	32,020			
Main Line	5,22,503		5,22,503	7,000		7,000			
Kutch	2,35,861	2,100	2,37,961	900		900			
Total	91,01,396	1,66,570	92,67,966	2,33,024	11,020	2,44,044			

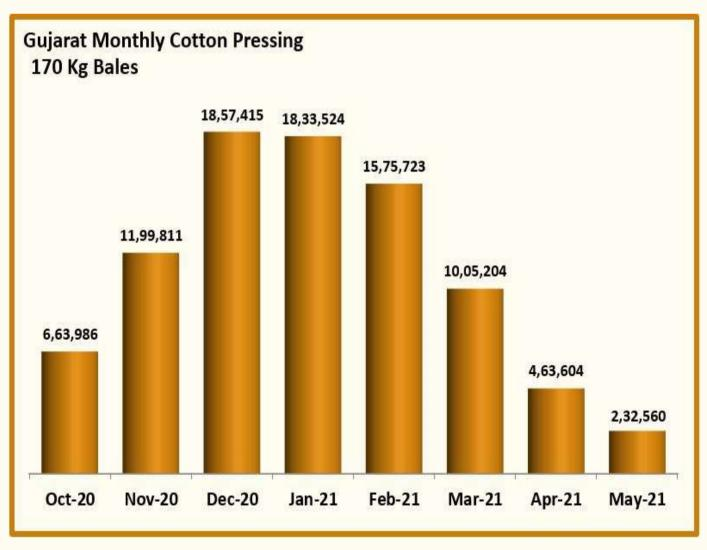






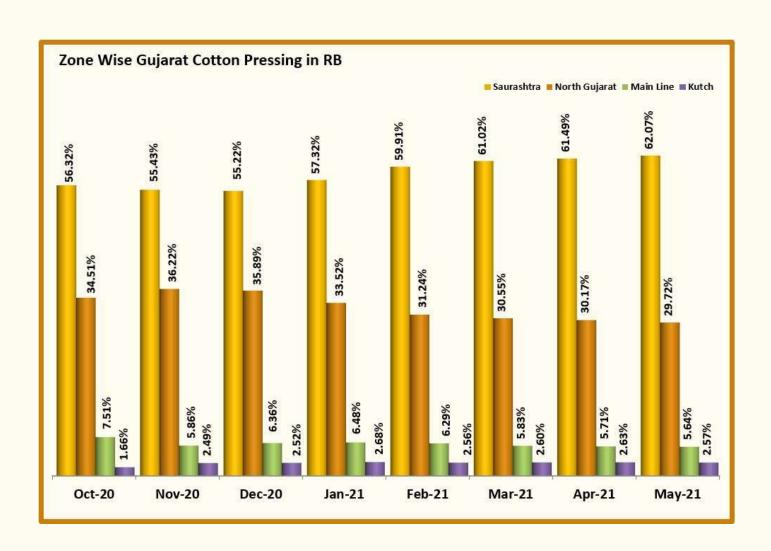


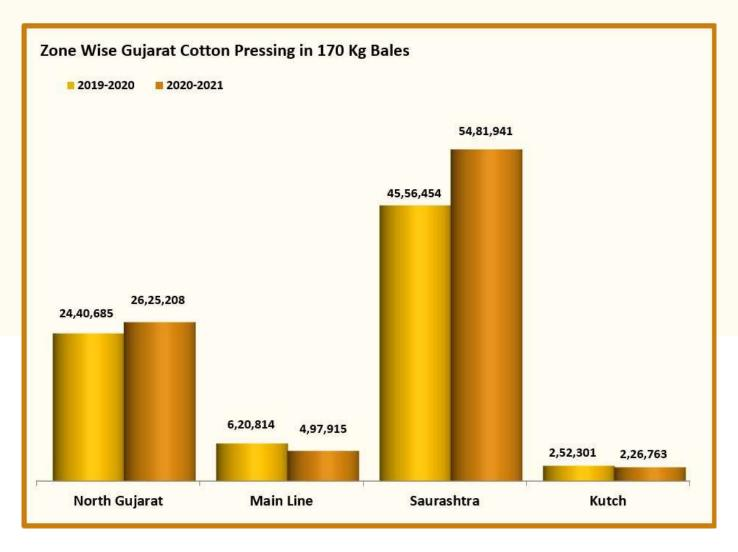






MONTHLY PRESSING REPORT May-2021





LDC Louis Dreyfus Company India Pvt. Ltd.



Saurashtra									
Station	May-20	Apr-21	May-21	MoM Change	YoY Change	Fact. In Operation			
Amreli	2,49,731	3,28,520	3,46,731	18,211	97,000	9			
Babra	2,60,700	3,22,000	3,42,200	20,200	81,500	11			
Botad	4,72,700	5,88,100	5,88,100		1,15,400				
Chotila	1,12,005	1,26,955	1,35,118	8,163	23,113	2			
Chuda	32,000	20,800	20,800		-11,200				
Damnagar	9,000	10,000	10,000		1,000				
Dhasa	4,87,150	4,82,745	4,90,745	8,000	3,595	9			
Dhoraji-Upleta	53,900	60,700	61,200	500	7,300	1			
Dhrangadhra-Halvad	2,25,300	2,88,950	2,88,950		63,650				
Gariyadhar	34,000	66,500	70,500	4,000	36,500	5			
Gondal	1,91,900	2,20,700	2,37,400	16,700	45,500	6			
Jamkandorna	19,300	21,000	21,000		1,700				
Jamnagar-Falla	3,63,798	4,38,590	4,71,240	32,650	1,07,442	13			
Jasdan	1,38,300	1,83,000	1,94,100	11,100	55,800	6			
Jetpur	41,000	60,000	64,000	4,000	23,000	2			
Kuvadava	36,700	33,200	33,200		-3,500				
Lakhtar	31,700	19,445	19,445		-12,255				
Limbdi	51,650	49,750	50,250	500	-1,400	1			
Mahuva	1,27,420	1,61,525	1,62,025	500	34,605	2			
Manavadar	2,37,110	3,05,700	3,28,400	22,700	91,290	20			
Morbi	1,33,150	1,56,250	1,59,250	3,000	26,100	2			
Palitana	29,700	27,200	27,700	500	-2,000	1			
Porbandar	8,700	5,000	5,000		-3,700				
Rajula	46,900	46,300	46,300		-600				
Savarkundala	24,000	36,000	36,000		12,000				
Shapar	1,40,400	1,75,600	1,83,300	7,700	42,900	4			
Surendranagar	1,79,000	1,99,000	2,10,000	11,000	31,000	2			
Talaja	1,92,900	1,89,550	1,90,750	1,200	-2,150	4			
Tankara-Neknam	3,82,300	4,27,500	4,46,500	19,000	64,200	10			
Targhadi	1,28,950	1,28,300	1,39,400	11,100	10,450	5			
Tramba-Sardhar	36,000	40,500	40,500		4,500				
Una	71,300	67,800	68,600	800	-2,700	2			
Wankaner	2,32,800	2,61,350	2,63,950	2,600	31,150	1			
TOTAL	47,81,464	55,48,530	57,52,654	2,04,124	9,71,190	118			



North Gujarat									
Station	May-20	Apr-21	May-21	MoM Change	YoY Change	Fact. In Operation			
Visnagar	1,53,700	1,30,050	1,32,350	2,300	-21,350	1			
Vijapur-Mansa	3,60,971	4,04,952	4,09,752	4,800	48,781	5			
Harij	2,25,240	2,02,859	2,04,759	1,900	-20,481	2			
Radhanpur	39,900	53,800	53,800		13,900				
Idar-Sabarkantha	17,826	13,300	13,300		-4,526				
Idar-Raiya									
Himmatnagar	45,900	60,548	60,648	100	14,748	1			
Vadali-Sadatpura	8,100	20,700	20,700		12,600				
Khedbrahma									
Kapadwanj	48,000	33,000	33,000		-15,000				
Viramgam	84,419	75,750	77,770	2,020	-6,649	6			
Kadi	13,79,980	15,82,086	15,95,586	13,500	2,15,606	5			
Mandal-Bahucharaji	53,700	42,010	47,010	5,000	-6,690	1			
Bavla	26,300	16,000	16,600	600	-9,700	1			
Dholka	34,452	19,650	21,250	1,600	-13,202	2			
Dhandhuka	69,225	59,823	60,023	200	-9,202	1			
Talod	13,500	8,300	8,300		-5,200				
TOTAL	25,61,213	27,22,828	27,54,848	32,020	1,93,635	25			







Main Line									
Station	May-20	Apr-21	May-21	MoM Change	YoY Change	Fact. In Operation			
Karjan	96,762	56,044	58,044	2,000	-38,718	1			
Dabhoi	13,400	8,000	8,000		-5,400				
Golagamdi	10,000	6,000	6,000		-4,000				
Handod	79,500	53,700	53,700		-25,800				
Bodeli	1,41,900	1,24,050	1,24,050		-17,850				
Kosindra	35,600	29,600	29,600		-6,000				
Pavijetpur	32,200	30,200	30,200		-2,000				
Kaledia	1,21,897	1,21,266	1,26,266	5,000	4,369	2			
Palej	21,000	15,700	15,700		-5,300				
Bharuch	3,000	4,000	4,000		1,000				
Mandala	16,654	16,500	16,500		-154				
Nizar	25,000	17,723	17,723		-7,277				
Hansot	6,950	1,400	1,400		-5,550				
Badalpur	24,200	14,500	14,500		-9,700				
Sinor	6,000	1,400	1,400		-4,600				
Olpad	1,476	620	620		-856				
Valiya	15,932	9,300	9,300		-6,632				
Samlaya		5,500	5,500		5,500				
TOTAL	6,51,471	5,15,503	5,22,503	7,000	-1,28,968	3			

	Kutch									
Station	May-20	Apr-21	May-21	MoM Change	YoY Change	Fact. In Operation				
Abdasa	13,200	16,000	16,000		2,800					
Anjar	1,74,200	1,66,681	1,66,681		-7,519					
Bhuj	26,160	9,300	10,200	900	-15,960	1				
Mandvi	39,100	37,800	37,800		-1,300					
Nakhatrana										
Rapar	12,100	7,280	7,280		-4,820					
TOTAL	2,64,760	2,37,061	2,37,961	900	-26,799	1				





MONTHLY PRESSING REPORT Nov-2020

Again Team Gujcot thanks our direct and indirect helpers.

We are thankful to We are thankful to

Shri Manishbhai - Anjar Shri Jatinbhai - Vijapur

Shri Mukeshbhai Purohit Shri Sujalbhai

Nileshbhai - Manager SGA Shri Pravinbhai

Premjibhai - Manavadar Shri Jagdishbhai Soni

Kalpeshbhai - Manager Shri Chetanbhai Shree Gita Group - Morbi

Gujcot Trade Association Shri Kishorbhai - Talaja

Shri Jayntibhai -Botad

Once again thanks to whole Gujarat Cotton value chain for their co-operation.

For, Gujcot Trade Association For, Gujcot Trade Association

Akash Shah Ajay Shah

[President] [Secretary]

Report Sponsors:

Click on Sponsor's Logo to visit Sponsor's Website

LDC Louis Dreyfus Company India Pvt. Ltd.



